Ceilstand CS3

X-ray Tube Ceiling Stand

nikitei mou

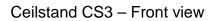
- ✓ New modern and elegant appearance
- ✓ A strong lightweight aluminium structure
- ✓ High-quality mechanisms and great reliability
- ✓ Telescope in aluminium with high rigidity also at maximum extension
- Running wheels with large diameter for silent and limited force movements
- New panel design with better grip for great manoeuvrability and easy positioning
- Push-button brake controls of large dimension, easy to find and set in ergonomically designed positions
- "Maintenance–free" permanent magnet safety brakes for all movements
- ✓ LCD display for visualisation of FFD and inclination angle
- Modular construction, easily adaptable To the dimensions of the installation room
- ✓ Superior maintenance aspect to simplify and speed up interventions and technical assistance
- ✓ A great variety of settings with motorized assistance, automatic positioning and stitching function

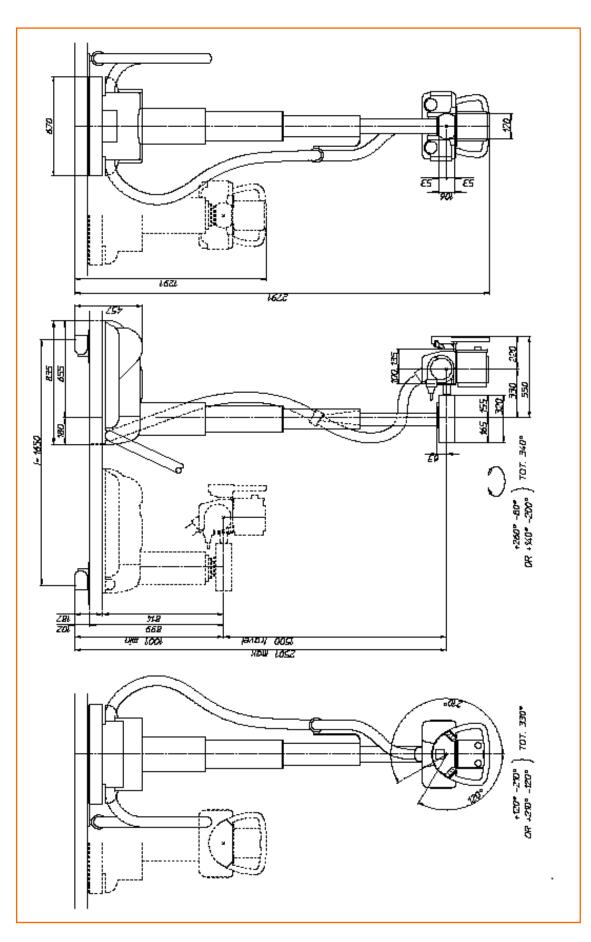
Features

Fargin 440 cm Transversal bridge 300 cm Trave of transversal bridge on the longitudinal rails 360 cm Kind of movement / braking manual / at permanent magnet Mechanical position detector of standard supply 1 Carriage 216 cm Carriage travel on transversal bridge 216 cm Carriage travel on transversal bridge 216 cm Carriage travel on transversal bridge 4 in aluminium extruded profile Vertical travel 150 cm Vinition of movement / braking manual / at permanent magnet Vertical travel 150 cm Vinition travel manual Average speed of vertical movement (option of motorized version) 7 cm/s Tube arm support - Angle of tration around the telescope vertical axis + 260° -80° or + 140° -200° Angular positions mechanically detected every 90° Angle of tration movements + Front tube control box + Handle bar With "all brakes" release push button Push buttors for brakes release in erganomic position Position fraction around the telescope 300 Van (4/10% 6/10/120°	Longitudinal rails	
Transel bridge 200 cm Rall length 300 cm Travel 0 transversal bridge on the longitudinal rails 360 cm Kind of movement / braking manual / at permanent magnet Carriage travel on transversal bridge 216 cm Carriage travel on transversal bridge 216 cm Kind of movement / braking manual / at permanent magnet Telescopic stand 1 Vertical travel 150 cm Vertical travel 150 cm Kind of balanong by springs and counterweights Braking by springs and counterweights Average speed of vertical movement (option of motorized version) 7 cm's Tube arm support Tores Angle of totation around the telescope vertical axis +260°-80° or +140°-200° Angle of totation around the horizontal axis +120°-210° or +210°-120° Angle of totation around the horizontal axis +120°-210° or +210°-120° Handle bar With "all brakes" release push button Foot tube control box Log travel Voltage / frequency 230/vac +/-10%. 50/60 Hz Voltage / frequency 230/vac +/-10%. 50/60 Hz Voltage / frequency 230/vac +/-10		440 cm
 Rail length 300 cm Travel of transversal bridge on the longitudinal raits 380 cm Mechanical position detector of standard supply 1 Carriage Carriage travel on transversal bridge 216 cm Kind of movement / braking manual / at permanent magnet Kind of movement / braking Morement / braking Vertical travel Vertical travel Vertical travel Kind of movement Vertical travel Kind of movement Vertical travel Kind of movement Vertical travel Soft of braking Braking Average speed of vertical movement (option of motorized version) Angle of rotation around the telescope vertical axis +260° -80° or +140° -200° Angle of rotation around the telescope vertical axis +120° -210° or +210° -120° Angular positions mechanically detected every 90° Angular positions mechanically detected every 90° Braking of rotation movements Al permanent magnet Front tube control box Front tube control box Front tube control box Focus to film distance and incident values indicator LCD 1/20° characters Powering Voltage / freguency 230Vac +1-10% 50/60 Hz Max absorbed power 350 VA (lamp of diaphragm of 100 W included) Colours Patiet parts Ralts and transversal bridge TS kg Stand Stand Stand Stand Stand Stand Stand<!--</td--><td></td><td></td>		
Travel of transversal bridge on the longitudinal rails Sind of movement / braking manual / at permanent magnet Mechanical position detector of standard supply 1 Carriage Carriage travel on transversal bridge Z16 cm Kind of movement / braking manual / at permanent magnet Z16 cm Kind of movement / braking manual / at permanent magnet Z16 cm Vertical travel S0 cm Vertical travel S0 cm Kind of movement Mumber of elements composing the telescope Vertical travel S0 cm Kind of movement Mumber of elements composing the telescope Vertical travel S0 cm Kind of movement Mumber of elements composing the telescope Vertical travel S0 cm Kind of balancing by springs and counterweights Firsking Average speed of vertical movement (option of motorized version) Tube arm support Average speed of vertical movement (option of motorized version) Angular positions mechanically detected every 90° Braking of totation movements Front tube control box Fort tube control box Fort tube control box Push buttons for brakes release in ergonomic position Focus to film distance and ncident values indicator LCD 1x20 characters Powering Voltage / frequency 230Vac +/- 10% 50/60 Hz Voltage / frequency Z10 vertical Adhesive membrane grey Weights Stand To Kg Stand Stand		300 cm
 Kind of movement / braking Mechanical position detector of standard supply Carriage Carriage travel on transversal bridge Z16 cm Kind of movement / braking manual / at permanent magnet Telescopic stand Vertical travel 150 cm Wind of balancing by springs and counterweights Braking at permanent magnet Kind of novement / braking ware and the standard supply Vertical travel Stind of movement More and the standard supply Average speed of vertical movement (option of motorized version) 7 cm/s Tube arm support Angle of rotation around the telescope vertical axis +260°-80° or +140°-200° Angular positions mechanically detected every 90° Angular positions movements At permanent magnet Front tube control box Foot tube		360 cm
Mechanical position detector of standard supply 1 Carriage Carriage travel on transversal bridge Vertical travel Number of elements composing the telescope 4 in aluminium extruded profile Vertical travel Number of elements composing the telescope Vertical travel Vertical travel Vertical travel Vertical travel Vertical travel Stind of balancing by springs and counterweights at permanent magnet Vertical travel Average speed of vertical movement (option of motorized version) T cm/s Tube arm support Angle of rotation around the telescope vertical axis +260°-80° or + 140°-200° Angle or positions mechanically detected every 90° Angle or totation around the horizontal axis +120°-210° or +210°-120° Angle or totation movements At permanent magnet Front ube control box Handle bar Handle bar Votage / frequency Votage / frequency Votage / frequency Assorbed power Assorbed power Align position Relative horizont Cariage Safety Safety Electromagnetic detained Safety Electromagnetic compatibility Electromagnetic maned Sou		manual / at permanent magnet
Carriage 216 cm • Carriage travel on transversal bridge 216 cm • Kind of movement / braking manual / at permanent magnet Telescopic stand 150 cm • Vertical travel 150 cm • Vertical travel 150 cm • Vertical travel 150 cm • Kind of balancing by springs and counterweights • Braking at permanent magnet • Average speed of vertical movement (option of motorized version) 7 cm/s Tube arm support - • Angle of rotation around the telescope vertical axis +260° -80° or +140° -200° • Angle of rotation around the horizontal axis +120° -210° or +210° -120° • Angle of rotation around the horizontal axis +120° -210° or +210° -120° • Angle of rotation around the horizontal axis +120° -210° or +210° -120° • Angle of rotation movements At permanent magnet Front ube control box		
 Carriage travel on transversal bridge Kind of movement / braking manual / at permanent magnet Telescopic stand Number of elements composing the telescope 4 in aluminium extruded profile Vertical travel 150 cm Kind of braken Braking at permanent magnet Average speed of vertical movement (option of motorized version) Torks Tube arm support Angle of tration around the telescope vertical axis +260°-80° or + 140°-200° Angle of tration around the telescope vertical axis +120°-210° or +210° Angle of tration around the horizontal axis +120°-210° or +210° Angle of tration around the horizontal axis +120°-210° or +210° Angle of tration around the horizontal axis +120°-210° or +210° Angle of tration movements At permanent magnet Front tube control box Front tube control box Push buttons for brakes release in ergonomic position Painted parts RAL 9002 Adhesive membrane grey Weights Weights Toy boy of installation permanent dentification classification p		
 Kind of movement/ braking manual / at permanent magnet Telescopic stand Number of elements composing the telescope 4 in aluminium extruded profile Vertical travel 150 cm Kind of movement manual Kind of brahancing by springs and counterweights at permanent magnet Average speed of vertical movement (option of motorized version) 7 cm/s Tube arm support Angle of totation around the telescope vertical axis +260° -80° or + 140° -200° Angular positions mechanically detected every 90° Angular positions mechanically detected every 90° Braking of totation around the horizontal axis +120° -210° or +210° -120° Angular positions mechanically detected every 90° Braking of totation movements At permanent magnet Front tube control box Fort tube control box Handle bar With "all brakes" release push button Focus to film distance and incident values indicator LCD 1x20 characters Powening Voltage / frequency 230Vac +/- 10% 50/60 Hz Max absorbed power Gabor 4.50002 Adhesive membrane grey Melasi and transversal bridge To sg Stand Table asilication class Itype B Typology of installation permanently connected Operation mode Stand Compliance Stand Compliance Stand transversal bridge Typology of installation permanently connected Operation mode Stand transversal bridge Typology of installation<td></td><td>216 cm</td>		216 cm
Telescopic stand 4 in aluminium extruded profile Number of elements composing the telescope 4 in aluminium extruded profile Vertical travel 150 cm Kind of bancing at permanent magnet Rind of bancing at permanent magnet Average speed of vertical movement (option of motorized version) 7 cm/s Tube arm support - Angle of rotation around the telescope vertical axis +260°-80° or +140°-200° Angle of rotation around the telescope vertical axis +120° -210° or +210° -120° Angle of rotation around the horizontal axis +120° -210° or +210° -120° Angle of rotation movements At permanent magnet Front tube control box		manual / at permanent magnet
 Number of elements composing the telescope 4 in aluminium extruded profile Vertical travel 150 cm Kind of novement manual Kind of novement Braking at permanent magnet Average speed of vertical movement (option of motorized version) 7 cm/s Tube arm support Angle of rotation around the telescope vertical axis +260° -80° or + 140° -200° Angle of rotation around the telescope vertical axis +260° -80° or + 140° -200° Angle of rotation around the telescope vertical axis +120° -210° or +210° -120° Angle of rotation around the horizontal axis +120° -210° or -210° -120° Angle of rotation around the horizontal axis +120° -210° or -210° -120° Angle of rotation around the horizontal axis +120° -210° or -210° -120° Angle of rotation around the horizontal axis At permanent magnet Front tube control box Front tube control box Focus to film distance and incident values indicator LCD 1×20 characters Powering Voltage / frequency 230Vac +/- 10% 50/60 Hz Max absorbed power 350 VA (lamp of diaphragm of 100 W included) Colours Pathiet parts RAL 9002 Pathet parts RAL 9002 Pathet parts RAL 9002 Stand 140 kg Equipment identification classify of installation permanently connected Operation mode continue with intermittent load Standt Classification classify engle Typology of installation permanently connected Operation mode <li< td=""><td></td><td>U</td></li<>		U
 Vertical travel 150 cm Kind of movement manual Kind of balancing by springs and counterweights Braking at permanent magnet Average speed of vertical movement (option of motorized version) 7 cm/s Tube arm support To any a positions mechanically detected every 90° Angle of rotation around the telescope vertical axis +120° -210° or +10° -200° Angle of rotation around the horizontal axis +120° -210° or +10° -120° Angle of rotation movements Apermanent magnet Front tube control box Handle bar With "all brakes" release push button Push buttons for brakes release in ergonomic position Push buttons for brakes release for otation movements LCD 1x20 characters Powering Woltage / frequency 230Vac +/- 10% 50/60 Hz Woltage / frequency 230Vac +/- 10% 50/60 Hz Woitage / frequency 230Vac +/- 10% 6006 Hz Notage / frequency 230Vac +/- 10% 6006 Hz Weights Ral. 9002 Painted parts RAL 9002 Painted parts Ral. 9002 Stand 140 kg Equipment identification (according to EN 60 601) Colorus Constitution permanent with intermittent load Stand 140 kg Equipment identification (according to EN 60 601) Classification classification classification permanenty connected Controls with intermittent load Standar compalibitity EN 60 601<		4 in aluminium extruded profile
 Kind of balancing by springs and counterweights at permanent magnet Average speed of vertical movement (option of motorized version) 7 cm/s Tube arm support Angle of rotation around the telescope vertical axis + 260° - 80° or + 140° - 200° Angle of rotation around the telescope vertical axis + 120° - 210° or + 210° - 120° Angle of rotation around the horizontal axis + 120° - 210° or + 210° - 120° Angle of rotation around the horizontal axis + 120° - 210° or + 210° - 120° Angle of rotation movements At permanent magnet Front tube control box Front tube control box Focus to film distance and incident values indicator LCD 1x20 characters Powering Voltage / frequency 230Vac +/- 10% 50/60 Hz Max absorbed power 350 VA (tamp of diaphragm of 100 W included) Colours Painted parts RAL 9002 Achesive membrane grey Weights Stand 140 kg Equipment identification classification Safety Electromagnetic compatibility El 60 601 Classification Adve subsequent amendments Tranport and stock environment <l< td=""><td></td><td>150 cm</td></l<>		150 cm
• Braking at permanent magnet • Average speed of vertical movement (option of motorized version) 7 cm/s • Angle of rotation around the telescope vertical axis +260° -80° or +140° -200° • Angle of rotation around the horizontal axis +120° -210° or +210° -120° • Angular positions mechanically detected every 90° • Angular positions mechanically detected every 90° • Braking of rotation movements At permanent magnet Front tube control box	Kind of movement	manual
• Braking at permanent magnet • Average speed of vertical movement (option of motorized version) 7 cm/s • Angle of rotation around the telescope vertical axis +260° -80° or +140° -200° • Angle of rotation around the horizontal axis +120° -210° or +210° -120° • Angular positions mechanically detected every 90° • Angular positions mechanically detected every 90° • Braking of rotation movements At permanent magnet Front tube control box	Kind of balancing	by springs and counterweights
 Average speed of vertical movement (option of motorized version) 7 cm/s Tube arm support Angle of rotation around the telescope vertical axis +260° -80° or +140° -200° Angle of rotation around the telescope vertical axis +120° -210° or +210° -120° Angular positions mechanically detected every 90° Braking of rotation around the horizontal axis +120° -210° or +210° -120° Angular positions mechanically detected every 90° Braking of rotation movements At permanent magnet Front tube control box Handle bar With "all brakes" release push button Push buttons for brakes release in ergonomic position Focus to film distance and incident values indicator LCD 1x20 characters Powering Voltage / frequency 200Vac +/ -10% 50/60 Hz Max absorbed power 350 VA (lamp of diaphragm of 100 W included) Colours Painted parts RAL 9002 Adhesive membrane grey Weights Ralls and transversal bridge 175 kg Stand 140 kg Equipment identification classification classification classification classification classification classification classification Stand Electromagnetic compatibility El 60 601 Electromagnetic compatibility Safety Relative humi		
Tube arm support • Angle of rotation around the telescope vertical axis +260° -80° or + 140° -200° • Angular positions mechanically detected every 90° • Braking of rotation movements At permanent magnet Front tube control box Itandle bar • Handle bar With "all brakes" release push button • Push buttons for brakes release in ergonomic position • Focus to film distance and incident values indicator LCD 1x20 characters Powering 230Vac +/- 10%, 50/60 Hz • Voltage / frequency 230Vac +/- 10%, 50/60 Hz • Max absorbed power 350 VA (lamp of diaphragm of 100 W included) Colours - • Adhesive membrane grey Weights - • Rails and transversal bridge 175 kg • Stand 140 kg Equipment identification class I type B • Typology of installation permanently connected • Deparation mode continous with intermittent load		
 Angle of rotation around the telescope vertical axis +260° - 80° or + 140° -200° Angular positions mechanically detected every 90° Angular positions mechanically detected every 90° Braking of rotation around the horizontal axis +120° -210° or +210° or +210° or +210° Angular positions mechanically detected every 90° Braking of rotation movements At permanent magnet Front tube control box Handle bar With "all brakes" release push button Push buttons for brakes release in ergonomic position Focus to film distance and incident values indicator LCD 1x20 characters Powering Voltage / frequency 230 Vac +/- 10% 50/60 Hz Voltage / frequency 230 Vac +/- 10% 50/60 Hz Max absorbed power 350 VA (lamp of diaphragm of 100 W included) Colours Rails and transversal bridge T75 kg Stand I40 kg Equipment identification classification permanently connected coperation mode continuous with intermittent load Standard compliance Electromagnetic compatibility EN 60 6011 Electromagnetic compatibility EN 60 6011-1-2 Directive 93/42/EEC and subsequent amendments Transport and stock environment Temperature range 10° °C + 40° °C Relative humidity range 30 % ~ 75 % 		
 Angular positions mechanically detected Angle of rotation around the horizontal axis +120° -210° or +210° -120° Angular positions mechanically detected every 90° Braking of rotation movements At permanent magnet Front tube control box Handle bar With "all brakes" release push button Poush buttons for brakes release in ergonomic position Focus to film distance and incident values indicator LCD 1x20 characters Powering Voltage / frequency 230Vac +/- 10% 50/60 Hz Max absorbed power 330 VA (lamp of diaphragm of 100 W included) Colours Painted parts RAL 9002 Adhesive membrane grey Weights Adhesive membrane grey Weights Classification permanently connected Operation mode comparature range the 60 601 Electromagnetic compatibility EN 60 601 Electromagnetic compatibility EN 60 601 Electromagnetic compatibility EN 60 601 Electromagnetic compatibility FN 60 601 Electromagnetic compatibility		+260° -80° or + 140° -200°
Angular positions mechanically detected every 90° Braking of rotation movements At permanent magnet Front tube control box		every 90°
 Angular positions mechanically detected Braking of rotation movements At permanent magnet Front tube control box Handle bar With "all brakes" release push button Push buttons for brakes release in ergonomic position ECD 1x20 characters Focus to film distance and incident values indicator LCD 1x20 characters Powering Voltage / frequency 230Vac +/- 10% 50/60 Hz Max absorbed power 350 VA (lamp of diaphragm of 100 W included) Colours Ralls and transversal bridge Rails and transversal bridge Tay Kg Stand Tay blogy of installation classification class I type B Typology of installation permanently connected operation mode Safety EN 60 601 Electromagnetic compatibility EN 60 601-1-2 Directive Safety Tapport and stock environment Temperature range -10 °C + 50 °C Relative humidity range (without condension) 10 % + 30 % Atmospheric pressure range 500 hPa + 1100 hPa Classific range To °C + 40 °C Relative humidity range 10 °C + 40 °C 	Angle of rotation around the horizontal axis	+120° -210° or +210° -120°
• Braking of rotation movements At permanent magnet Front tube control box • Handle bar With "all brakes" release push button • Push buttons for brakes release in ergonomic position • Focus to film distance and incident values indicator LCD 1x20 characters Powering		every 90°
Front tube control box • Handle bar With "all brakes" release push button • Push buttons for brakes release in ergonomic position • Focus to film distance and incident values indicator LCD 1x20 characters Powering 230Vac +/- 10% 50/60 Hz • Voltage / frequency 230Vac +/- 10% 50/60 Hz • Max absorbed power 350 VA (lamp of diaphragm of 100 W included) Colours		At permanent magnet
 Push buttons for brakes release in ergonomic position I.CD 1x20 characters Powering Voltage / frequency 230Vac +/- 10% 50/60 Hz Max absorbed power 350 VA (lamp of diaphragm of 100 W included) Colours Painted parts RAL 9002 Adhesive membrane grey Weights Rails and transversal bridge 175 kg Stand 140 kg Equipment identification (according to EN 60 601) Classification permanently connected Operation mode Safety Electromagnetic compatibility EN 60 601 Electromagnetic compatibility En 60 601<td></td><td>· · · · · · · · · · · · · · · · · · ·</td>		· · · · · · · · · · · · · · · · · · ·
 Focus to film distance and incident values indicator LCD 1x20 characters Powering Voltage / frequency 230Vac +/- 10% 50/60 Hz Max absorbed power 350 VA (lamp of diaphragm of 100 W included) Colours Painted parts RAL 9002 Adhesive membrane grey Weights Rails and transversal bridge 175 kg Stand 140 kg Equipment identification (class I type B Typology of installation permanently connected Operation mode Safety Electromagnetic compatibility EN 60 601 Electromagnetic compatibility EN 60 601-1-2 Directive 93/42/EEC and subsequent amendments Transport and stock environment Temperature range -10 °C ÷ 50 °C Relative humidity range (without condension) 10 % ÷ 90 % Atmospheric pressure range 500 hPa ÷ 1100 hPa Operative environment Temperature range Atmospheric pressure range Atmospheric pressure range Atmospheric pressure range Atmospheric pressure range Solo hPa ÷ 1100 hPa 	Handle bar	With "all brakes" release push button
Powering • Voltage / frequency 230Vac +/- 10% 50/60 Hz • Max absorbed power 350 VA (lamp of diaphragm of 100 W included) Colours • • Painted parts RAL 9002 • Adhesive membrane grey Weights • • Rails and transversal bridge 175 kg • Stand 140 kg Equipment identification (according to EN 60 601) • Classification class I type B • Typology of installation permanently connected • Operation mode continous with intermittent load Standard compliance • • Safety EN 60 601 • Electromagnetic compatibility EN 60 601-1-2 • Directive 93/42/EEC and subsequent amendments Transport and stock environment • • Temperature range -10 °C ÷ 50 °C • Relative humidity range (without condension) 10 % ÷ 90 % • Atmospheric pressure range 500 KPa ÷ 1100 kPa Operative environment • • Temperature range 10 °C ÷ 40 °C • Temperature range 10 °C ÷ 40 °C • Temperature range	Push buttons for brakes release	in ergonomic position
 Voltage / frequency 230Vac +/- 10% 50/60 Hz Max absorbed power 350 VA (lamp of diaphragm of 100 W included) Colours Painted parts RAL 9002 Adhesive membrane grey Weights Stand 140 kg Equipment identification Classification Classification Operation mode Safety Electromagnetic compatibility Electromagnetic compatibility Electromagnetic compatibility Electromagnetic compatibility Temperature range -10 °C ÷ 50 °C Relative humidity range (without condension) 10 °C ÷ 40 °C Relative humidity range 30 % ÷ 75 % 	 Focus to film distance and incident values indicator 	LCD 1x20 characters
 Max absorbed power 350 VA (lamp of diaphragm of 100 W included) Colours Painted parts RAL 9002 Adhesive membrane grey Weights Rails and transversal bridge 175 kg Stand 140 kg Equipment identification (according to EN 60 601) Classification clos 600 clasification	Powering	
Colours RAL 9002 Adhesive membrane grey Weights 902 Rails and transversal bridge 175 kg Stand 140 kg Equipment identification (according to EN 60 601) Classification class I type B Typology of installation permanently connected Operation mode continuous with intermittent load Standard compliance 5 Safety EN 60 601 Electromagnetic compatibility EN 60 601-1-2 Directive 93/42/EEC and subsequent amendments Transport and stock environment -10 °C ÷ 50 °C Relative humidity range 500 hPa ÷ 1100 hPa Operative environment - Temperature range -01 °C ÷ 50 °C Relative humidity range 30 % ÷ 75 %	Voltage / frequency	230Vac +/- 10% 50/60 Hz
Painted partsRAL 9002Adhesive membranegreyWeights $T5 kg$ Rails and transversal bridge $175 kg$ Stand $140 kg$ Equipment identification(according to EN 60 601)Classificationclass I type BTypology of installationpermanently connectedOperation modecontinous with intermittent loadStandard compliance $Safety$ Electromagnetic compatibilityEN 60 601Electromagnetic compatibilityEN 60 601-1-2Directive $93/42/EEC$ and subsequent amendmentsTransport and stock environment $-10 \ ^\circ C \div 50 \ ^\circ C$ Relative humidity range (without condension) $10 \ \% \div 90 \ \%$ Atmospheric pressure range $500 \ hPa \div 1100 \ hPa$ Operative environment $0 \ ^\circ C \div 40 \ ^\circ C$ Temperature range $10 \ ^\circ C \div 40 \ ^\circ C$ Relative humidity range $30 \ \% \div 75 \ \%$	Max absorbed power	350 VA (lamp of diaphragm of 100 W included)
Adhesive membrane grey Weights 175 kg • Rails and transversal bridge 175 kg • Stand 140 kg Equipment identification (according to EN 60 601) • Classification class I type B • Typology of installation permanently connected • Operation mode continous with intermittent load Standard compliance 1000000000000000000000000000000000000	Colours	
Weights • Rails and transversal bridge 175 kg • Stand 140 kg Equipment identification (according to EN 60 601) • Classification class I type B • Typology of installation permanently connected • Operation mode continous with intermittent load Standard compliance • Safety EN 60 601 • Electromagnetic compatibility EN 60 601 • Electromagnetic compatibility EN 60 601-1-2 • Directive 93/42/EEC and subsequent amendments Transport and stock environment • Temperature range -10 °C ÷ 50 °C • Relative humidity range (without condension) 10 % ÷ 90 % • Atmospheric pressure range 500 hPa ÷ 1100 hPa Operative environment • Temperature range 10 °C ÷ 40 °C • Relative humidity range 30 % ÷ 75 %	Painted parts	RAL 9002
• Rails and transversal bridge 175 kg • Stand 140 kg Equipment identification (according to EN 60 601) • Classification class I type B • Typology of installation permanently connected • Operation mode continous with intermittent load Standard compliance • Safety EN 60 601 • Electromagnetic compatibility EN 60 601 • Directive 93/42/EEC and subsequent amendments Transport and stock environment • Temperature range -10 °C ÷ 50 °C • Relative humidity range (without condension) 10 % ÷ 90 % • Atmospheric pressure range 500 hPa ÷ 1100 hPa Operative environment • Temperature range 10 °C ÷ 40 °C • Relative humidity range 30 % ÷ 75 %	Adhesive membrane	grey
• Stand 140 kg Equipment identification (according to EN 60 601) • Classification class I type B • Typology of installation permanently connected • Operation mode continous with intermittent load Standard compliance • • Safety EN 60 601 • Electromagnetic compatibility EN 60 601-1-2 • Directive 93/42/EEC and subsequent amendments Transport and stock environment • • Temperature range -10 °C ÷ 50 °C • Relative humidity range (without condension) 10 % ÷ 90 % • Atmospheric pressure range 500 hPa ÷ 1100 hPa Operative environment • • Temperature range 10 °C ÷ 40 °C • Relative humidity range 30 % ÷ 75 %	Weights	
Equipment identification (according to EN 60 601) Classification class I type B Typology of installation permanently connected Operation mode continous with intermittent load Standard compliance EN 60 601 Electromagnetic compatibility EN 60 601-1-2 Directive 93/42/EEC and subsequent amendments Transport and stock environment To °C ÷ 50 °C Relative humidity range (without condension) 10 °C ÷ 40 °C Atmospheric pressure range 10 °C ÷ 40 °C Temperature range 10 °C ÷ 50 °C	Rails and transversal bridge	175 kg
 Classification Class I type B Typology of installation permanently connected Operation mode continous with intermittent load Standard compliance Safety EN 60 601 Electromagnetic compatibility EN 60 601-1-2 Directive 93/42/EEC and subsequent amendments Transport and stock environment Temperature range Atmospheric pressure range S00 hPa ÷ 1100 hPa Operative environment Temperature range 10 °C ÷ 40 °C Relative humidity range 30 % ÷ 75 % 		140 kg
Typology of installation permanently connected Operation mode continous with intermittent load Standard compliance EN 60 601 • Safety EN 60 601-1-2 • Directive 93/42/EEC and subsequent amendments Transport and stock environment -10 °C ÷ 50 °C • Relative humidity range (without condension) 10 % ÷ 90 % • Atmospheric pressure range 500 hPa ÷ 1100 hPa Operative environment 10 °C ÷ 40 °C • Temperature range 10 °C ÷ 40 °C • Relative humidity range 30 % ÷ 75 %	Equipment identification	
Operation mode continous with intermittent load Standard compliance EN 60 601 Safety EN 60 601-1-2 Electromagnetic compatibility Safety Directive 93/42/EEC and subsequent amendments Transport and stock environment -10 °C ÷ 50 °C Relative humidity range (without condension) 10 % ÷ 90 % Atmospheric pressure range 500 hPa ÷ 1100 hPa Operative environment 10 °C ÷ 40 °C Temperature range 10 °C ÷ 40 °C Relative humidity range 30 % ÷ 75 %		
Standard compliance Safety EN 60 601 Electromagnetic compatibility EN 60 601-1-2 Directive 93/42/EEC and subsequent amendments Transport and stock environment -10 °C ÷ 50 °C Relative humidity range (without condension) 10 % ÷ 90 % Atmospheric pressure range 500 hPa ÷ 1100 hPa Operative environment 10 °C ÷ 40 °C Temperature range 10 °C ÷ 40 °C Relative humidity range 30 % ÷ 75 %	Typology of installation	permanently connected
SafetyEN 60 601Electromagnetic compatibilityEN 60 601-1-2Directive $93/42/EEC$ and subsequent amendmentsTransport and stock environment $-10 \degree C \div 50 \degree C$ Temperature range $-10 \degree C \div 50 \degree C$ Relative humidity range (without condension) $10 \% \div 90 \%$ Atmospheric pressure range $500 hPa \div 1100 hPa$ Operative environment $10 \degree C \div 40 \degree C$ Temperature range $10 \degree C \div 40 \degree C$ Relative humidity range $30 \% \div 75 \%$		continous with intermittent load
Electromagnetic compatibility EN 60 601-1-2 Directive 93/42/EEC and subsequent amendments Transport and stock environment -10 °C ÷ 50 °C • Temperature range -10 °C ÷ 50 °C • Relative humidity range (without condension) 10 % ÷ 90 % • Atmospheric pressure range 500 hPa ÷ 1100 hPa Operative environment -10 °C ÷ 40 °C • Temperature range 10 °C ÷ 40 °C • Relative humidity range 30 % ÷ 75 %	Standard compliance	
Directive 93/42/EEC and subsequent amendments Transport and stock environment -10 °C ÷ 50 °C • Temperature range -10 °C ÷ 50 °C • Relative humidity range (without condension) 10 % ÷ 90 % • Atmospheric pressure range 500 hPa ÷ 1100 hPa Operative environment	Safety	
Transport and stock environment • Temperature range -10 °C ÷ 50 °C • Relative humidity range (without condension) 10 % ÷ 90 % • Atmospheric pressure range 500 hPa ÷ 1100 hPa Operative environment 10 °C ÷ 40 °C • Temperature range 10 °C ÷ 40 °C • Relative humidity range 30 % ÷ 75 %	Electromagnetic compatibility	
Temperature range -10 °C ÷ 50 °C Relative humidity range (without condension) 10 % ÷ 90 % Atmospheric pressure range 500 hPa ÷ 1100 hPa Operative environment 10 °C ÷ 40 °C Temperature range 10 °C ÷ 75 %		93/42/EEC and subsequent amendments
• Relative humidity range (without condension) 10 % ÷ 90 % • Atmospheric pressure range 500 hPa ÷ 1100 hPa Operative environment 10 °C ÷ 40 °C • Temperature range 10 °C ÷ 40 °C • Relative humidity range 30 % ÷ 75 %	Transport and stock environment	
• Atmospheric pressure range 500 hPa ÷ 1100 hPa Operative environment - • Temperature range 10 °C ÷ 40 °C • Relative humidity range 30 % ÷ 75 %		
Operative environment • Temperature range 10 °C ÷ 40 °C • Relative humidity range 30 % ÷ 75 %		
Temperature range10 °C ÷ 40 °CRelative humidity range30 % ÷ 75 %		500 hPa ÷ 1100 hPa
Relative humidity range 30 % ÷ 75 %		
Atmospheric pressure range 700 hPa ÷ 1100 hPa		
	Atmospheric pressure range	700 hPa ÷ 1100 hPa

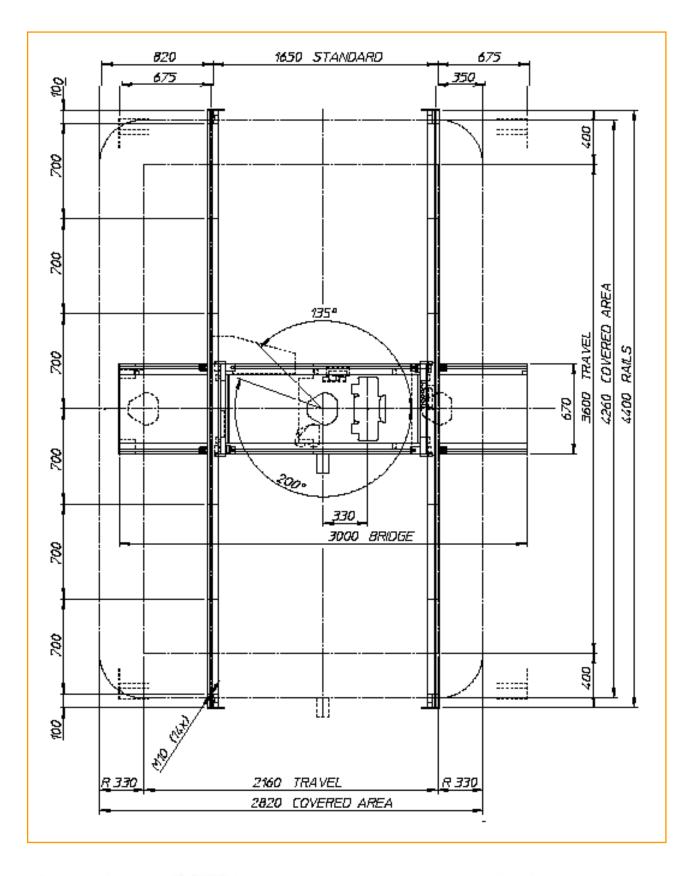
Options and accessories on request

Push-button control box at opposite tube side	Longitudinal rails extension of 140, 280 or 420 cm
X-ray tube swan neck support	Transversal bridge extension up to 380 cm
Telescope vertical travel of 120 cm	X-ray housing plastic cover
Telescope vertical travel of 180 cm	
Addition of the vertical movement by motor	
Enslaved vertical movement to the vertical movement of a receptor (bucky, flat panel, CCD etc.)	
Enslaved vertical movement for the maintenance of a pre-set FFD with an horizontal receptor	
Manual or automatic collimation system	





Ceilstand CS3 - Plant View



1EDICAI TE

HNOLOGY S.r.I. via Friuli, 6/2 – 20853 Biassono (MB) Italia tel.:+39 039 2494841 fax:+39 039 2499003 e-mail info@emmetisrl.com web emmetisrl.com

